# Compact high speed thick film thermal printhead (12 dots / mm)

# KD3002-DF10A

Using its expertise in LSI technology, ROHM has developed new high density driver chips for use in the KD3002-DF10A. Capable of being employed for both thermal and thermal transfer printing, with a print speed of 200mm/s, the resulting print heads are the fastest in their class. The high-speed and high-density printing answers the needs of ATM, kiosk and ticket printing devices, which are increasingly being called upon to produce graphical output.

#### Applications

Label printers

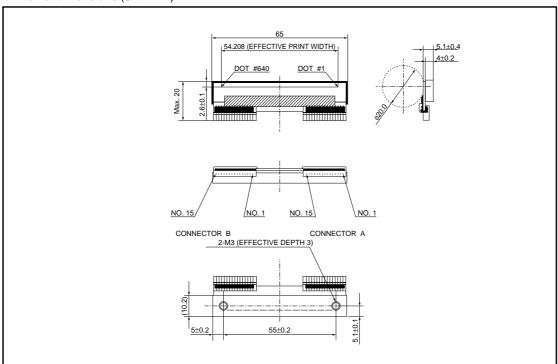
Ticket printers

Terminal printers

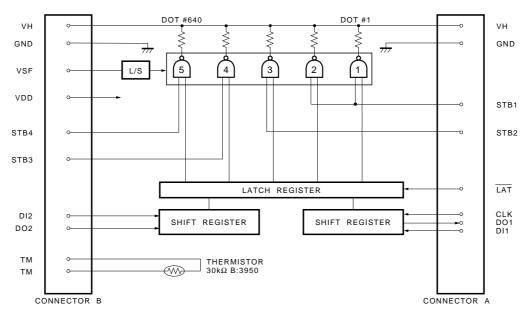
#### Features

- 1) The use of a special partial glaze and the latest heating element structure, along with new high-density driver chips that can accept big current, has allowed ROHM to achieve print speeds of 200mm/s with using thermal history control, the fastest in its class.
- 2) One rank resistance value of  $1000\Omega \pm 3\%$  eliminates the inconvenience of rank selection.
- 3) The required driving voltage of 3.15 to 5.25V allows wide range of power supply voltage setting. This also allows multiple choice of electronic components for printers.
- 4) 2-inch, 3-inch, 4-inch and 8-inch series are available.

#### ●External dimensions (Unit : mm)



# ●Equivalent circuit



STB No.	Dot No.	dots / STB
1	1 ~ 256	256
2	257 ~ 384	128
3	385 ~ 512	128
4	513 ~ 640	128

DI No.	Dot No.	dots / STB
1	1 ~ 384	384
2	385 ~ 640	256

Fig.1

### Pin assignments

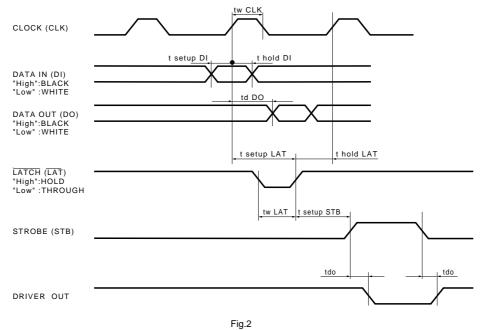
#### CONNECTOR A

No.	Circuit	
1	VH	
2	VH	
3	VH	
4	VH	
5	DI1	
6	DO1	
7	LAT	
8	CLK	
9	STB1	
10	STB2	
11	GND	
12	GND	
13	GND	
14	GND	
15	GND	

#### CONNECTOR B

No.	Circuit	
1	GND	
2	GND	
3	GND	
4	GND	
5	STB3	
6	STB4	
7	Vdd	
8	TM	
9	TM	
10	DO2	
11	DI2	
12	VSF	
13	VH	
14	VH	
15	VH	

# Timing chart



#### Characteristics

Parameter		Typical	Unit
Effective printing width		54.208	mm
Dot pitch		0.0847	mm
Total dot number		640	dots
Average resistance value	Rave	1000	Ω
Applied voltage	Vн	24	V
Applied power	Po	0.53	W/dot
Print cycle	SLT	0.82	ms
Pulse width	Том	0.25	ms
Maximum number of dots energized simultaneously	_	640	dots
Maximum clock frequency	_	16	MHz
Maximum roller diameter	_	ф20.0	mm
Running life / pulse life	_	50/5×10 <sup>7</sup>	km/pulses
Operating temperature	_	5 to 45	°C

#### •Electrical characteristic curves

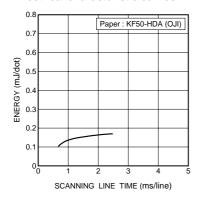


Fig.3 Adaptive speed chart

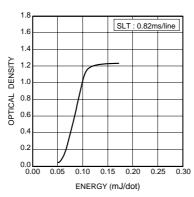


Fig.4 Representative density curve

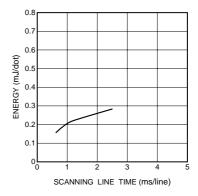


Fig.5 Maximum energy curve

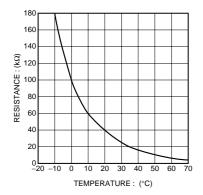


Fig.6 Thermistor curve

#### Notes

- No technical content pages of this document may be reproduced in any form or transmitted by any
  means without prior permission of ROHM CO.,LTD.
- The contents described herein are subject to change without notice. The specifications for the
  product described in this document are for reference only. Upon actual use, therefore, please request
  that specifications to be separately delivered.
- Application circuit diagrams and circuit constants contained herein are shown as examples of standard
  use and operation. Please pay careful attention to the peripheral conditions when designing circuits
  and deciding upon circuit constants in the set.
- Any data, including, but not limited to application circuit diagrams information, described herein are intended only as illustrations of such devices and not as the specifications for such devices. ROHM CO.,LTD. disclaims any warranty that any use of such devices shall be free from infringement of any third party's intellectual property rights or other proprietary rights, and further, assumes no liability of whatsoever nature in the event of any such infringement, or arising from or connected with or related to the use of such devices.
- Upon the sale of any such devices, other than for buyer's right to use such devices itself, resell or
  otherwise dispose of the same, no express or implied right or license to practice or commercially
  exploit any intellectual property rights or other proprietary rights owned or controlled by
- ROHM CO., LTD. is granted to any such buyer.
- Products listed in this document are no antiradiation design.

The products listed in this document are designed to be used with ordinary electronic equipment or devices (such as audio visual equipment, office-automation equipment, communications devices, electrical appliances and electronic toys).

Should you intend to use these products with equipment or devices which require an extremely high level of reliability and the malfunction of with would directly endanger human life (such as medical instruments, transportation equipment, aerospace machinery, nuclear-reactor controllers, fuel controllers and other safety devices), please be sure to consult with our sales representative in advance.

#### About Export Control Order in Japan

Products described herein are the objects of controlled goods in Annex 1 (Item 16) of Export Trade Control Order in Japan.

In case of export from Japan, please confirm if it applies to "objective" criteria or an "informed" (by MITI clause) on the basis of "catch all controls for Non-Proliferation of Weapons of Mass Destruction.

